

Infinity FA10i Air Winches

Lifting lugs designed for lifting weight of winch plus full drum of wire rope

Adjustable drum guardoptional but recommended for all applications (standard with -CE option)

100

Minimum 18:1 drum diameter to wire rope diameter.

Lift-to-Shift variable speed lever provides precise control and built-in safety

Radial piston air motor provides reliable power with adjustable speed for any use

Gearbox-in-drum design reduces size and helps the winch fit in compact applications

(IR) Ingersoll Rand

Fabricated steel frame provides maximum durability

Ideal for:



Offshore

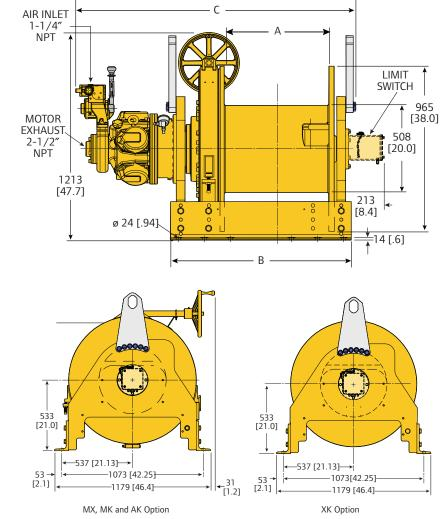




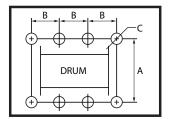
Infinity FA10i Air Winches

10,000 kg (22,000 lb)

With a capacity of 10,000 kg (22,000 lbs), the Ingersoll Rand Infinity FA10i winch is one of the largest and most capable standard winches we offer. Incorporating our powerful radial piston air motor the FA10i winch will move almost any load with ease no matter how tough the environment.



Bolt Pattern



Dimensions shown are mm. Dimensions in Brackets [] are inches. Dimensions are subject to change. Contact factory for certified drawings.

	А	A B			С	Bolt Pattern D		
Model	MX, XK, MK, AK mm (in)	MX, MK, AK mm (in)	XK mm (in)	MX mm (in)	XK mm (in)	MK, AK mm (in)	# of Bolt Holes MX, MK, XK, AK	MX, MK, XK, AK mm (in)
FA10i-24**1	610 (24.0)	1,054 (41.5)	952 (37.5)	1,615 (63.6)	1,519 (59.8)	1,621 (63.8)	6	152 (6.0)
FA10i-30**1	762 (30.0)	1,207 (47.5)	1,105 (43.5)	1,768 (69.6)	1,671 (65.8)	1,773 (69.8)	6	203 (8.0)
FA10i-36**1	914 (36.0)	1,359 (53.5)	1,257 (49.5)	1,920 (75.6)	1,824 (71.8)	1,925 (75.8)	6	203 (8.0)
FA10i-40**1	1,067 (40.0)	1,461 (57.5)	1,359 (53.5)	2,022 (79.6)	1,920 (75.6)	2,027 (79.8)	6	203 (8.0)

** Indicated brake configuration. MX: Manual drum, no auto disc; XK: No manual drum, auto disc; MK: Manual drum, auto disc; AK: Auto drum, auto disc. Dimensions subject to change. Contact factory for certified prints. NOTE: Limit switches standard on -CE versions only.







Lubricator, Regulator, Filter



Optional limit switch - standard on -CE units

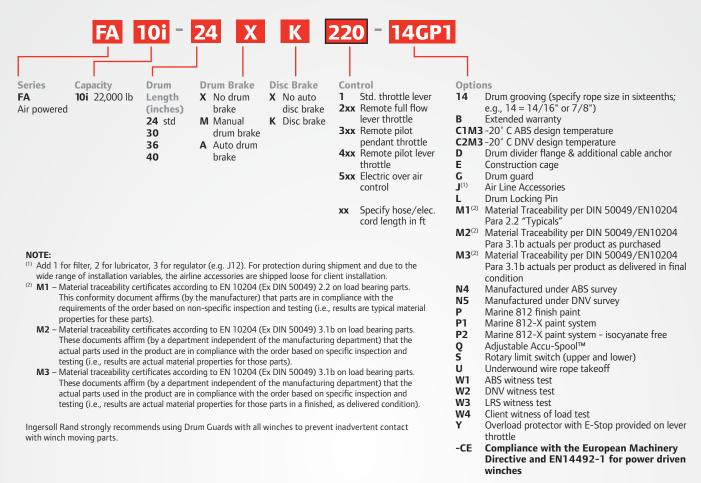
General Performance. Performance based on a 5:1 design factor										
		Line Pull Capacity		Line Speed						
Model	First Layer kg (lb)	Mid Drum kg (lb)	Top Layer kg (lb)	First Layer m/min (fpm)	Mid Drum m/min (fpm)	Top Layer m/min (fpm)				
FA10i-24**1	16,010 (35,300)	13,005 (28,650)	10,000 (22,000)	5 (15)	6 (19)	7 (23)				
FA10i-30**1	16,010 (35,300)	13,005 (28,650)	10,000 (22,000)	5 (15)	6 (19)	7 (23)				
FA10i-36**1	16,010 (35,300)	13,005 (28,650)	10,000 (22,000)	5 (15)	6 (19)	7 (23)				
FA10i-40**1	16,010 (35,300)	13,005 (28,650)	10,000 (22,000)	5 (15)	6 (19)	7 (23)				

General Characteristics. Performance at 6.3 bar (90 psi) air inlet pressure with the motor running										
	Motor	Lifting Speed at Top Layer	Air Consumption with Rated Load	Air VolumeNeeded to Move Rated Load at Top Layer	Stall	Sound Level as per EN 14492-1	Net Weight			
Model	kW (hp)	m/min (fpm)	m³/min (ft³/min)	3 m (10 ft)	kg (lb)	dB(A)	kg (lb)			
FA10i-24**1	20.1 (26.9)	7 (23)	23 (800)	9.9 (347.8)	17,517 (38,619)	101	1,451 (3,200)			
FA10i-30**1	20.1 (26.9)	7 (23)	23 (800)	9.9 (347.8)	17,517 (38,619)	101	1,451 (3,200)			
FA10i-36**1	20.1 (26.9)	7 (23)	23 (800)	9.9 (347.8)	17,517 (38,619)	101	1,451 (3,200)			
FA10i-40**1	20.1 (26.9)	7 (23)	23 (800)	9.9 (347.8)	17,517 (38,619)	101	1,451 (3,200)			

Drum Capacity											
	Minimum Rope Breaking Force ⁽¹⁾	Recom- mended Rope Diameter	m (ft)								Max. Rope Storage Capacity ⁽³⁾
Model	kN (lbs)	mm (in)	Layer 1	Layer 2	Layer 3	Layer 4	Layer 5	Layer 6	Layer 7	Layer 8	m (ft)
FA10i-24**1	490 (110,000)	28 (1-1/8)	34 (112)	73 (236)	115 (371)	160 (518)	209 (676)	261 (845)	317 (1,026)	376 (1,218)	376 (1,218)
FA10i-30**1	490 (110,000)	28 (1-1/8)	44 (141)	92 (298)	145 (468)	202 (653)	264 (853)	330 (1,067)	400 (1,295)	475 (1,537)	475 (1,537)
FA10i-36**1	490 (110,000)	28 (1-1/8)	53 (171)	111 (360)	175 (566)	244 (789)	319 (1,030)	399 (1,288)	484 (1,564)	574 (1,857)	574 (1,857)
FA10i-40**1	490 (110,000)	28 (1-1/8)	59 (191)	124 (401)	195 (631)	273 (880)	356 (1,148)	444 (1,436)	539 (1,743)	640 (2,070)	640 (2,070)

⁽¹⁾ Recommended minimum breaking force of wire rope based on top layer line pull rating.
⁽²⁾ Drum Capacity is based on tightly wound wire rope. Recommended drum working capacity is 80% of values shown.
⁽³⁾ Max storage capacity is tightly wound with no freeboard.

How to Order



Special Orders



Ingersoll Rand can provide customized solutions for your application. Whether you need to move specialized or high capacity loads or have custom control requirements, we can build the right solution for you. Ingersoll Rand's global account management team, dedicated project managers and engineering teams are focused exclusively on high capacity hoists and winches. From evaluation to installation and beyond, contact us to build your custom solution today.

- Design for custom capacities
- Custom control systems
- Custom product modifications
- Witness testing and complete certification to most global standards
- Full engineering capabilities including data packages and CAD drawings
- Global Account Management and dedicated project management teams
- Onsite services available including presale evaluation, installation and maintenance



For More Information (www.ingersollrandproducts.com/lifting) lifting@irco.com

Ingersoll Rand, IR, the IR logo and Impactool are trademarks of Ingersoll Rand, its subsidiaries and/or affiliates. All other trademarks are the property of their respective owners. Nothing contained on these pages is intended to extend any warranty or representation, expressed or implied, regarding the product described herein. Any such warranties or other terms and conditions of sale of products shall be in accordance with Ingersoll Rand's standard terms and conditions of sale for such products, which are available upon request. Product improvement is a continuing goal at Ingersoll Rand. Designs and specifications are subject to change without notice or obligation. Unless otherwise noted this equipment is not designed for transporting people or lifting loads over people. It is the user's responsibility to determine the suitability of this product for any particular use and to check compliance with applicable regulations. Before installation, see maintenance and operations manual for additional warnings and precautions.