

When Tough Just Isn't Enough

Dedicated 150 kg (330 lb) and Dual Purpose 920-5,000 kg (2,035-11,000 lb) Air Winches



Since 1924, Ingersoll Rand has built extremely durable and reliable winches and hoists. Designed to work in harsh environments and built using rugged cast iron and steel, Ingersoll Rand doesn't take shortcuts and never uses inferior components. Ingersoll Rand Man Rider® and dual purpose winches are specifically designed to minimize the risks of lifting people. They meet strict safelifting standards and include features to help ensure the safety of workers. Ingersoll Rand pioneered the development of Man Rider® and dual purpose winches and has provided thousands of them over 30 years. This experience is built into every Man Rider® winch we sell. Trust Ingersoll

Rand Man Rider® and dual purpose winches to help you protect your most precious asset, your people.

Ingersoll Rand Man Rider® and Dual Purpose Lifting Winches:

- · Multiple safety systems to help keep your personnel safe
- · Rugged cast iron and steel construction for extreme durability
- · Stainless steel components and marine grade paint for corrosion resistance
- · Variable speed levers for precise control and built-in safety

- · Easy configuration to meet worldwide standards and 3rd party type approvals
- · Individual load testing before shipment with manufacturer's test certificate
- · 30 years of experience designing and building thousands of Man Rider® winches that operate in the world's toughest environments
- · High quality manufacturing in ISO 9001 level advanced facilities

Special Orders



in an off-the-shelf item. We've designed and manufactured winches and hoists for applications as simple as moving bags of lettuce, to as intricate as installing critical payloads on space vehicles, including high capacity loads 100 tons and above.

A significant portion of our business is providing customized

solutions for specific applications. We recognize that not all jobs are created equal and that the most cost-effective solutions may not be

- Design for custom capacities
- Custom control systems
- Custom product modifications
- Witness testing and complete certification to most global standards
- Full data package with CAD drawings
- Dedicated project management for your project from conception to delivery
- Onsite services available including presale and evaluation

For More Information



www.ingersollrandproducts.com/lifting



lifting@irco.com



MR150 Dedicated Man Rider® Air Winch

150 kg (330 lb)

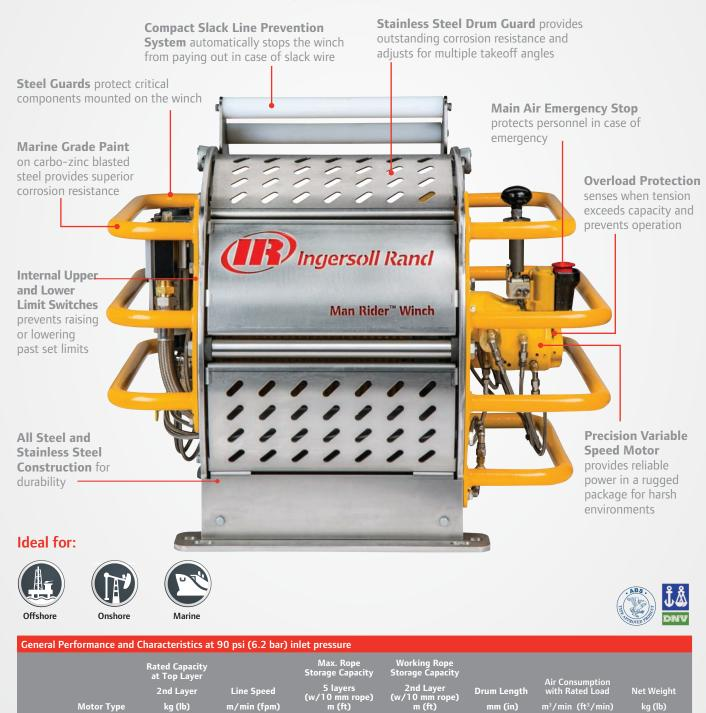
MR150K Gear Air Motor

150 (330)

30 (98)

180 (591)

Ingersoll Rand MR150 Man Rider® winches are specifically designed to minimize the risks of lifting people. MR150 winches combine our decades of experience building personnel lifting winches with the best features of our time-proven designs into one premium Man Rider winch. MR150 winches meet or exceed strict safe-lifting standards to help ensure the safety of workers. Trust Ingersoll Rand MR150 Man Rider winches to help you protect your people.



2.5 (88)

210 (465)

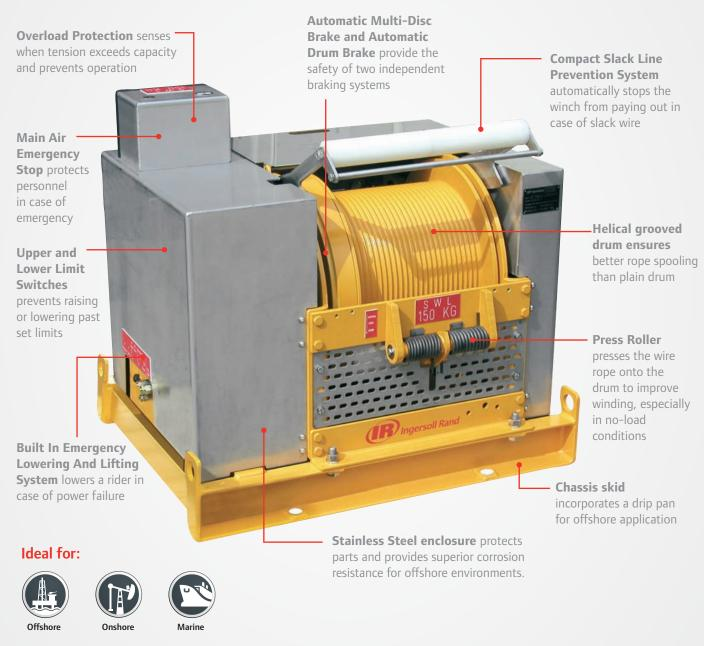
300 (11.8)

55 (180)

LS2-150 Hydraulic Offshore Man Rider®

150 kg (330 lb)

The Ingersoll Rand LS2-150 Hydraulic Offshore Man Rider® features a tough, full-stainless steel enclosure that protects moving parts and marine grade paint to stand up to the harsh environments found offshore.



Lifting Ratings at 10:1 design factor and performance at 105 bar (1,800 psi) inlet pressure									
	Line Pull Capacity			Lifting Speed at Top Layer	Operating Pressure	Max Flow with Rated Load	Max Drum Capacity	Rope Diameter	Net Weight
Model	First Layer kg (lb)	Mid Drum kg (lb)	Top Layer kg (lb)	m/min (f/fpm)	bar (psi)	l/min (gal/min)	m (ft)	mm (in)	kg (lb)
LS2-150HLP-L (offshore)	150 (330)	150 (330)	150 (330)	30 (98)	105 (1,523)	10 (2.64)	154 (505)	10 (3/8)	380 (838)

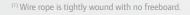
LS2-150 Hydraulic Land Rig Man Rider®

150 kg (330 lb)

The Ingersoll Rand LS2-150 Hydraulic Land Rig Man Rider® is designed as a cost-effective solution for lifting people on land rigs. It's built-in safety features and rugged construction make this a durable winch no matter where your land rig operates.



Lifting Ratings at 10:1 design factor and performance at 105 bar (1,800 psi) inlet pressure										
	Line Pull Capacity			Lifting Speed at Top Layer	Operating Pressure	Max Flow with Rated Load	Max Drum Capacity	Rope Diameter	Net Weight	
Model	First Layer kg (lb)	Mid Drum kg (lb)	Top Layer kg (lb)	m/min (f/fpm)	bar (psi)	l/min (gal/min)	m (ft)	mm (in)	kg (lb)	
LS2-150HLR-L (onshore)	150 (330)	150 (330)	150 (330)	30 (98)	105 (1,523)	10 (2.64)	154 (505)	10 (3/8)	370 (816)	



Infinity Dual Purpose Air Winches

1,445-5,000 kg (3,180-11,000 lb)

Ingersoll Rand Dual Purpose winches are designed to maximize the use of your equipment. They combine the time-tested, rugged durability of our standard Infinity winches with enhanced safety features for lifting personnel. In environments where dedicated Man Rider® winches are not required, Ingersoll Rand Dual Purpose winches offer you the versatility to lift people and material with one winch. Often copied, but never equaled, count on Ingersoll Rand Dual Purpose winches to get the job done.



Personnel Lifting Ratings at 8:1 design factor and performance at 6.3 bar (90 psi) at air inlet when winch is operating										
	Rated Capacity at Top Layer	Lifting Speed at Top Layer	Air Consumption with Rated Load	Air Volume Needed to Move Rated Load at Top Layer	Sound Level as per EN 14492-1	Drum Capacity ⁽¹⁾		Net Weight		
Model	kg (lb)	m/min (fpm)	m³/min (ft³)	3 m (10 ft)	dB(A)	Length m (ft)	Rope Diameter mm (in)	kg (lb)		
FA2i-MR24MK1G	1,445 (3,180)	23 (75)	8 (280)	1.0 (37.3)	87	430 (1,435)	13 (1/2)	420 (925)		
FA2.5i-MR24MK1G	1,445 (3,180)	53 (173)	20 (700)	1.1 (40.5)	97	430 (1,435)	13 (1/2)	574 (1,265)		
FA5i-MR24MK1G	3,123 (6,870)	23 (75)	20 (700)	2.6 (93.3)	97	410 (1,346)	20 (3/4)	907 (2,000)		
Utility Lifting Rating	gs at 5:1 design i	factor and perf	formance at 6.3 ba	r (90 psi) at air inlet v	vhen winch is o	perating				
FA2i-MR24MK1G	2,000 (4,400)	16 (51)	8 (280)	1.5 (54.9)	87	430 (1,435)	13 (1/2)	420 (925)		
FA2.5i-MR24MK1G	2,273 (5,000)	40 (132)	20 (700)	1.5 (53.0)	97	430 (1,435)	13 (1/2)	574 (1,265)		
FA5i-MR24MK1G	5,000 (11,000)	16 (54)	20 (700)	3.8 (129.6)	97	410 (1,346)	20 (3/4)	907 (2,000)		

Third Generation Dual Purpose Air Winches

920-3,600 kg (2,035-8,000 lb)

Ingersoll Rand Dual Purpose winches are designed to maximize the use of your equipment. They combine the time-tested, rugged durability of our standard Third Generation winches with enhanced safety features for lifting personnel. In environments where dedicated Man Rider® winches are not required, Ingersoll Rand Dual Purpose winches offer you the versatility to lift people and material with one winch. Often copied, but never equaled, count on Ingersoll Rand Dual Purpose winches to get the job done.



Personnel Lifting R	atings at 8:1 des	sign factor and	performance at 6.	3 bar (90 psi) at air ir	ılet when wincl	n is operating			
	Rated Capacity at Top Layer	Lifting Speed at Top Layer	Air Consumption with Rated Load	Air Volume Needed to Move Rated Load at Top Layer	Sound Level as per EN 14492-1	Drum Capacity ⁽¹⁾		Net Weight	
Model	kg (lb)	m/min (fpm)	m³/min (ft³/min)	3 m (10 ft)	dB(A)	Rope Length m (ft)	Rope Diameter mm (in)	kg (lb)	
FA2BMR24MK1G	920 (2,035)	62 (202)	10.0 (350)	0.5 (17.3)	87	392 (1287)	13 (1/2)	357 (786)	
FA2.5AMR24MK1G	1,420 (3,125)	58 (191)	20.0 (700)	1.0 (36.6)	87	392 (1287)	13 (1/2)	411 (905)	
FA5AMR24MK1G	2,280 (5,035)	41 (136)	20.0 (700)	1.5 (51.5)	89	366 (1200)	20 (3/4)	837 (1842)	
Utility Lifting Rating	Utility Lifting Ratings at 5:1 design factor and performance at 6.3 bar (90 psi) at air inlet when winch is operating								
FA2BMR24MK1G	1,450 (3,200)	37 (122)	10.0 (350)	0.8 (28.7)	87	392 (1287)	13 (1/2)	357 (786)	
FA2.5AMR24MK1G	1,860 (4,100)	43 (141)	20.0 (700)	1.4 (49.6)	87	392 (1287)	13 (1/2)	411 (905)	
FA5AMR24MK1G	3,600 (8,000)	13 (43)	20.0 (700)	4.6 (162.8)	89	366 (1200)	20 (3/4)	837 (1842)	

⁽¹⁾ Wire rope is tightly wound with no freeboard.



Ingersoll Rand (NYSE:IR) advances the quality of life by creating comfortable, sustainable and efficient environments. Our people and our family of brands—including Club Car®, Ingersoll Rand®, Thermo King® and Trane®—work together to enhance the quality and comfort of air in homes and buildings; transport and protect food and perishables; and increase industrial productivity and efficiency. We are a \$12 billion global business committed to a world of sustainable progress and enduring results.









www.ingersollrandproducts.com

Distributed by

Ingersoll Rand, IR, the IR logo are trademarks of Ingersoll Rand, its subsidiaries and/or affiliates. All other trademarks are the property of their respective owners.

Unless otherwise noted this equipment is not designed for transporting people or lifting loads over people. It is the user's responsibility to determine the suitability of this product for any particular use and to check compliance with applicable regulations. Before installation, see maintenance and operations manual for additional warnings and precautions.

Nothing contained on these pages is intended to extend any warranty or representation, expressed or implied, regarding the product described herein. Any such warranties or other terms and conditions of sale of products shall be in accordance with Ingersoll Rand's standard terms and conditions of sale for such products, which are available upon request.

Product improvement is a continuing goal at Ingersoll Rand. Designs and specifications are subject to change without notice or obligation.

Liftstar Dedicated Man Rider® Hydraulic Winches

150 kg (330 lb)

LS2-150 Hydraulic Offshore Man Rider®

The Ingersoll Rand LS2-150 Hydraulic Offshore Man Rider® features a tough, fullstainless steel enclosure that protects moving parts and marine grade paint to stand up to the harsh environments found offshore.

Emergency stop and built-in overload device for safe operation

Slack Line Prevention System automatically stops the winch from paying out in case of slack wire

Upper and **Automatic Multi-Disc Brake** lower limit and Automatic Drum Brake Helical grooved switches to provide the safety of two drum ensures limit rider travel independent braking systems better rope spooling than plain drum Chassis skid incorporates a drip pan for offshore application


Built in emergency lowering and lifting device

Stainless Steel enclosure protects parts and provides superior corrosion resistance for offshore nvironments.

Press Roller presses the wire rope onto the drum to improve winding, especially in no-load conditions

LS2-150 Hydraulic Land Rig Man Rider®

The Ingersoll Rand LS2-150 Hydraulic Land Rig Man Rider® is designed as a cost-effective solution for lifting people on land rigs. It's built-in safety features and rugged construction make this a durable winch no matter where your land rig operates.



Ideal for:







D TO

Lifting Ratings at 10:1 design factor and performance at 105 bar (1,800 psi) inlet pressure									
	Line Pull Capacity			Lifting Speed at Top Layer	Operating Pressure	Max Flow with Rated Load	Max Drum Capacity	Rope Diameter	Net Weight
Model	First Layer kg (lb)	Mid Drum kg (lb)	Top Layer kg (lb)	m/min (f/fpm)	bar (psi)	l/min (gal/min)	m (ft)	mm (in)	kg (lb)
LS2-150HLP-L (offshore)	150 (330)	150 (330)	150 (330)	30 (98)	105 (1,523)	10 (2.64)	154 (505)	10 (3/8)	380 (838)
LS2-150HLR-L (onshore)	150 (330)	150 (330)	150 (330)	30 (98)	105 (1,523)	10 (2.64)	154 (505)	10 (3/8)	370 (816)

⁽¹⁾ Wire rope is tightly wound with no freeboard.

especially in no-load

conditions